# GRAND PRÉ: AN ECONOMIC IMPACT ASSESSMENT OF A UNESCO WORLD HERITAGE DESIGNATION

Prepared For:

Nomination Grand Pré

Prepared By:

Dr. Brian VanBlarcom Dr. Cevat Kayahan Adam McLeod Acadia University

April 2009



One Land. Many Stories. A Shared Legacy. Une terre, riche d'histoire et un héritage en commun.

# **Table of Contents**

Executive Summary	i
Chapter 1: Introduction	1
1.1 Nova Scotia Tourism Industry	1
1.2 History of Grand Pré	4
1.3 Tourism Trends in Rural Nova Scotia	7
1.4 What is a UNESCO World Heritage Designation	9
1.5 Study Rationale: UNESCO, Grand Pré and Tourism	11
Chapter 2: Literature Review	12
Chapter 3: Methods	17
3.1 Regression Analysis	17
3.2 Survey	21
Chapter 4: Results	24
4.1 Data	26
4.2 Regression Results	25
4.3 Survey Results	27
4.4 Tourism Impact of UNESCO Designation	29
4.5 Sensitivity Analysis	34
4.6 Assessing the Multiplied Impacts via an Input-Output Model	37
Chapter 5: Conclusions	45
Literature Cited	50
Appendices (Visitor Questionnaire Data)	52

## **Executive Summary**

One of the principal attractions for many tourists is the presence of cultural and historical sites. This trend in tourism to historical sites has been recognized by many, including the United Nations Education, Cultural and Scientific Organization (UNESCO), who developed the World Heritage List to commemorate cultural and natural destinations with outstanding value to humanity. Nomination Grand Pré is a group of people working together to celebrate and care for the unique place that is Grand Pré. Together they aim to successfully submit a World Heritage Nomination Dossier to the World Heritage Committee. The aim is to submit a proposal for the nomination of Grand Pré as a World Heritage Site to UNESCO in February 2011 with successful designation in the summer of 2012.

The purpose of this study was to quantify the visitation and economic impact a UNESCO designation could bring to Grand Pré. The estimated impact on visitation is developed using a regression analysis which estimates the percentage increase in visitation to Lunenburg, Nova Scotia, attributable to its UNESCO designation in 1996. This estimate for Lunenburg is used to identify the potential increase in tourism to the Grand Pré area due to UNESCO designation.

Survey data was used to develop the average spending per visitor to Grand Pré. By applying this increase in spending to our estimated increase in

iii

visitation, we looked to quantify the economic impact a UNESCO designation would have on the local economy around Grand Pré.

The regression analysis, observing a time period covering both before and after the designation at the site for Lunenburg, while taking into account other potentially influential variables on tourism, estimated a 1.24% increase in the share of tourists visiting Nova Scotia who go to Lunenburg. This figure was then transformed to a percentage change in visitors to Lunenburg due to UNESCO designation, which was found to be a 6.2% increase. Applying this increase in visitation at Lunenburg to Grand Pré, we were able to estimate the increase in the number of tourists to the site. Survey data provided average per visitor expenditure figures attributable to Grand Pré to be \$68.72. Combining these elements generated an economic impact assessment of a UNESCO designation for Grand Pré on the local (Kings County) economy.

The estimate contained two scenarios related to historic visitation figures and forecasted visitation figures for Grand Pré. The two scenarios were then combined with high and low estimates for visitor spending to produce four scenarios as shown in Table 1.

The UNESCO designation has the ability to offset, to some degree, the declining tourism industry in the Grand Pré area of Annapolis Valley by attracting visitors. It is estimated that the UNESCO designation will attract between one thousand and four thousand additional tourists and generate between \$50,000 and \$300,000 in spending. The economic impacts associated with this increase in tourism and the spending of visitors could also generate

iv

	Sensitivity Analysis			
Trends:	Historical		Predicted	
	low	high	low	high
Average number of visitors to Grand Pré	45,000	45,000	24,650	24,650
Increase in number of visitors	1,238	4,410	678	2,416
Average spending per visitor	\$70.00	\$70.00	\$70.00	\$70.00
Spending of new visitors	\$86,660	\$308,700	\$47,460	\$169,120

#### Table 1 Direct impacts of UNESCO designation

considerable income for local tourism related small businesses in the area. A UNESCO designation can also act as a basis of advertising for the Site. A UNESCO World Heritage designation is a very recognizable title and can be used to promote visitation to the area on a national and international scale.

On February 17, 2009, the bid proposal to have Grand Pré designated received a major financial boost as the three levels of the Canadian government committed to contributing CDN\$1.3 million to the project. This symbolizes the significance of the National Historic Site of Grand Pré, in relation to the tourism industry of Nova Scotia. An effective advertising campaign featuring the UNESCO designation may allow Grand Pré to return to its historic average (1998-2008) for visitors. Doing so would mean about 4,000 more visitors and could provide an injection of over \$300,000 per year into the local economy. In conclusion, the UNESCO designation for Grand Pré could have considerable positive economic impacts for the Site and local economy for years to come.

# Section 1

## Introduction

#### **1.1 Nova Scotia Tourism Industry**

The Nova Scotia department of Tourism and Culture describes the province as a place of scenic beauty and rich heritage with many truly unique vacation experiences. For example:

"We take great pride in our province and invite you to discover a maritime travel destination like no other. The seven regions of Nova Scotia lead you around the province, where you'll explore our breathtaking shores - from towering cliffs and long peaceful beaches to picturesque bays and charming villages. There is no shortage of ways to discover our natural beauty and enjoy our renowned hospitality and charm. (Nova Scotia Department of Tourism, Culture and Heritage, 2009a)"

This appeal has made it both an international travel destination and a place for out of province Canadians to visit. Nova Scotia has averaged 1.9 million non-resident visitors since 1990. Of the estimated 2.1 million non-resident tourists in 2007, 10.5% were from the United States, and 4% were non-US international travelers. Tourism in the province is a billion dollar industry, with these expenditures creating approximately 33,000 jobs, with far reaching induced and indirect impacts. The total payroll of these jobs is approximately \$519 million (Nova Scotia Department of Tourism, Culture and Heritage, 2009b).

A significant but declining portion of the visitation and spending in Nova Scotia can be attributed to the Annapolis Valley region. The Annapolis Valley is located on the western shore of the Nova Scotia peninsula and is home to the population centers of Digby, Kentville, and Wolfville. Of the \$1.3 billion in revenues attributed to tourism in 2007, \$137 million, or 10.3% come out of the Annapolis Valley (Tourism Insights, 2008). This area is home to many tourism destinations that are both scenic and cultural, including the National Historic site of Grand Pré. Grand Pré has long been seen as the symbolic epicentre for the deportation of the Acadians from the area (Johnston and Kerr, 2004).



Figure 1.1.1 map of seven regional tourism areas of Nova Scotia

Grand Pré is one of many sites with significant cultural and historical

implications in Nova Scotia.

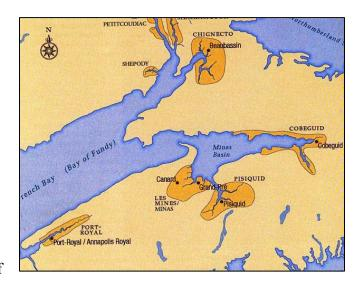
The past is present every day in Nova Scotia. Explore the colourful fishing town of Lunenburg. Relive a day in the life of 1744 at the Fortress of Louisbourg, the largest reconstruction of its kind in North America. Pass through the immigration sheds of Pier 21 National Historic Site in Halifax where over a million immigrants, troops, war brides, and evacuee children started their new lives. Experience the noon day cannon at Citadel Hill, commemorated as a nationally significant symbol of Halifax's role as a principal naval station in the British Empire (Nova Scotia Department of Tourism, Culture and Heritage, 2009c).

These sites are not alone in providing a destination with rich heritage. Many other sites in and around the province commemorate the extensive and diverse history of Nova Scotia. These are major attractions for tourists and an area of focus for tourism promotion efforts aimed at preserving natural and cultural heritage resources (Nova Scotia Department of Tourism, Culture and In order to do this, the government of Nova Scotia has Hertiage, 2008d). supported efforts to have both the Joggins Fossil Cliffs and Old Town Lunenburg sites in their successful designation as United Nations Educational, Scientific and Cultural Organization (UNESCO) World Heritage sites. They are taking similar strides in helping Grand Pré's current bid in becoming a designated World Heritage Site. The Chronicle Herald (February 17, 2009) has reported that "three levels of government will contribute a total of \$1.3 million to a project that would see the area receive recognition as a worldwide historic and cultural treasure. The bid process, being prepared by a nomination advisory board, began two years ago." The government believes this will raise the awareness of cultural sites in Nova Scotia, and in turn, make the province a more attractive destination.

#### 1.2 History of Grand Pré

Grand Pré was named after the vast meadow on which the settlement was located. When the salt marshes in and around the Port Royal area were

flooded, Acadian families started to look for other suitable marshes in the vicinity. Many regions were founded at this time in and around Les Mines (Minas Basin), and one of the areas they discovered





came to be Grand Pré, which was settled in the early 1680s.

The Acadians recognized the untapped agricultural potential of the area and began dyking and draining, a strategy used to make the land fertile. By the early 1700s, the district of Les Mines was the principle agricultural center for Acadia, and Grand Pré was its most populous settlement (Johnston & Kerr, 2004).

In 1713, the Treaty of Utrecht was signed in Europe, which gave Great Britain claims to a number of French territories in North America, including Acadia. The Acadian population took a neutral stance in the divide between France and England, and the post-Utrecht period was marked for the most part, by peace and prosperity. This was not to last. In 1744, thirty five years after Great Britain gained sovereignty over the region, old conflicts were being rekindled in Europe between France and Great Britain, and the Acadian settlers were going to feel the effects. The matter of Acadian neutrality was starting to wear on the British administration with the increased tension between themselves and the French. In the summer of 1755, after the capture of French Forts in Nova Scotia, the British administration wanted to settle the Acadian question once and for all (Johnston and Kerr, 2004). The Nova Scotia Council made the decision to remove every man, woman and child of Acadian decent from the British colony of Nova Scotia.

On the 4<sup>th</sup> of September, 1755, a message was delivered to the Acadian inhabitants of Grand Pré saying that all men and boys over the age of ten were to arrive at the local church the following day. Upon their arrival, it was announced through interpreters by Lt.-Col. John Winslow, that they and their families were to be deported and all of their "Lands and Tenements, Cattle of all Kinds, and Live Stock of all Sortes are Forfitted to the Crown (Johnston and Kerr, 2004)." The deportation of the Grand Pré Acadians started five days later on the 10<sup>th</sup> of September. In total, approximately 2,200 people living in and around Grand Pré were deported to various Anglo-American colonies, including Massachusetts, Maryland and Virginia (Johnston and Kerr, 2004).

The deportation of the Acadian peoples effectively ended their settlement in the area of Les Mines. The ancestors of displaced Acadians did not let the tragedy become forgotten, and it remained an oral history tradition of the people until 1847, when a poem written by Henry Wadsworth Longfellow, *Evangeline, a Tale of Acadie,* was published. The poem became known around the world as a tragic love story, and made Grand Pré, the home of Longfellow's 'Evangeline,' the most famous of the deportation sites (Johnston and Kerr, 2004).

A contingent of New England Planters arrived in Grand Pré (renamed Horton) in 1760. Since that time, the transformed marsh has remained the focus of the area inhabitants. "The enduring settlement and land-use pattern on the Grand Pré dykeland and upland is an outstanding example of a distinctive 17<sup>th</sup> and 18<sup>th</sup> century community-based approach to agriculture in North America." The Grand Pré marsh remains highly fertile and the most important features of the original dyked area remain in place. The Town plot of the 1760's became essentially a pattern of roads on the landscape, a pattern that still exists in the 21<sup>st</sup> century, tangible evidence of the British colonial regime that created it. (OUV Working Group Final Report, January 2009).

In 1907, John Fredric Herbin, whose mother was an Acadian, led a campaign to have the site of Grand Pré preserved as a memorial. He bought the lands, and soon sold it to Dominion Atlantic Railway (DAR) on the condition the lands be deeded to Acadians so the site could be preserved as a memorial (Johnston and Kerr, 2004). They maintained the grounds until 1921, when it was transferred into the possession of the Société mutuelle de l'Assomption, who erected what is now the memorial church. The site remained this way until 1956, when in agreement with the federal government the Grand Pré Memorial Park was declared a national historic site. The site has since been further

developed under the sponsorship of the Canadian government who maintain the purpose of the National Park to,

"commemorate the Acadians of the Minas Basin and the expulsion of the Acadians from their ancestral homeland; to protect for all time the memorial landmarks, cultural resources, ornamental gardens and physical environment that make up the special atmosphere and nature of the park; and to encourage public understanding, appreciation and enjoyment of the Acadian historical heritage (Parks Canada, 1985)."

#### 1.3 Tourism Trends in Rural Nova Scotia

Tourism in Nova Scotia has shown moderate growth of approximately 2.6% per year, in the last two decades with visitation increasing from 1.5 million tourists in 1992, to 2.14 million in 2007 (Nova Scotia Tourism Insights, 2008). However, much of this increase in visitation has accrued in the Halifax-Dartmouth area, while the rest of the province has experienced slower growth, or even a downward trend in recent years.

Room nights sold in Halifax increased between the years of 2000 to 2008, rising from 1.249 million to 1.329 million, an increase of eight percent (Nova Scotia Tourism Insights, 2008). In 2007, the tourism revenues generated in Halifax were approximately \$654 million, a 20.6% increase from the tourism revenues in 2000 (Tourism Insights, 2008).

The tourism activity in the Annapolis Valley has not kept pace. Room nights sold in the region have seen a decline of thirteen percent from 310,500 in 2000 to 269,900 in 2007. Tourism revenues have decreased 11.6% during the same time period (Tourism Insights, 2008).

The National Historic Site of Grand Pré has suffered similar negative trends in tourism as compared to the Annapolis Valley. In 1998, 65,115 visited the Site, but by 2008, visitation had fallen to 28,516. This represents a 56% decrease over a ten year period.

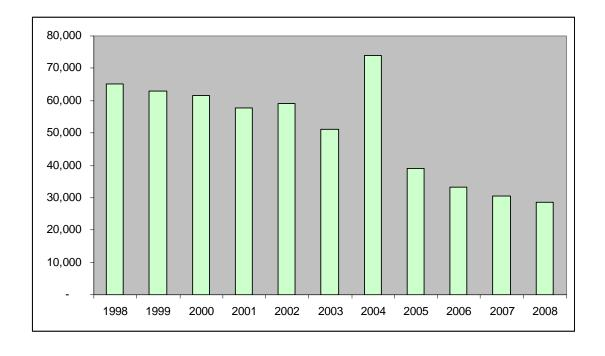


Figure 1.3.1 Number of visitors to Grand Pré

Figure 1.3.1 depicts the downward trend in the number of visitors to Grand Pré. Outside of 2004, the year of Congrés Mondial Acadien, a world Acadian celebration that resulted in a large increase in the number of visitors to the Site; there has been a consistent decline in the number of visitors from 1998 through to 2008.

This downward trend is something that Grand Pré National Park officials, Nomination Grand Pré, the Working Group on Outstanding Universal Value and other community groups/organisations, are trying to remedy. As one avenue to help accomplish this, Grand Pré is applying for a UNESCO World Heritage designation. It is believed that the status of the designation and related publicity would result in an increase in the number of tourists visiting the site and generating positive economic impacts on the local economy. It is important to note that the UNESCO bid looks beyond the national historic site to a broader cultural landscape that also includes Grand Pré Marsh, Horton landing and a representative sample of the uplands adjacent to the marsh.

#### 1.4 What is a UNESCO World Heritage Designation

The United Nations Educational, Scientific and Cultural Organization (UNESCO) was established on the 16<sup>th</sup> of November, 1945. UNESCO has one hundred and ninety three member states and six associated members in the fields of education, science, culture and communication (UNESCO, 2009a). The objectives of the organization revolve around the promotion of equality of education, conservation and protection of history and science and promoting a mutual knowledge and understanding of peoples (Jones and Coleman, 2005). UNESCO describes itself as an organization that seeks to promote the identification, protection and preservation of cultural and natural heritage sites

around the world considered to be of exceptional significance to humanity (World Heritage, 2009a).

The aforementioned ideals are embodied in an international treaty adopted and developed in 1972 by UNESCO at the convention concerning Protection of the World Cultural and Natural Heritage. UNESCO hopes to encourage participation of the local population, as well as the international community in conserving the world's cultural and natural heritage (World Heritage, 2009a). UNESCO World Heritage developed a list of sites with cultural and natural significance with outstanding universal value.

The World Heritage List currently consists of eight hundred and seventy eight properties. These include 679 cultural, 178 natural, and 25 mixed properties in 145 states. Canada is home to fifteen of these sites, the first being designated in 1978 at the L'Anse aux Meadows National Historic Site in Newfoundland and the Nahanni National Park in the Northwest Territories (World Heritage, 2009b).

Nova Scotia is currently home to two World Heritage sites. Old Town Lunenburg was the first to receive the designation in 1995, and is described by UNESCO as "the best surviving example of a planned British colonial settlement in North America (World Heritage, 2009c)." The second site was designated in 2008 at the Joggins Fossil Cliffs, which has the most complete fossil record from the period of 318 to 303 million years ago. Grand Pré is looking to become the third site in Nova Scotia to successfully apply to

10

UNESCO and join the list of World Heritage sites and garner the symbolic benefits of the designation.

As described by the World Heritage convention, belonging to the list of sites means belonging to an international community with strong appreciation for significant cultural and historical sites. Finally, UNESCO believes there is an increase in public awareness due to the designation which will increase tourist activities at the site and bring important funds to the site and local economy (World Heritage, 2009d). Grand Pré hopes to take advantage of all of these benefits by achieving a World Heritage designation.

#### 1.5 Study Rationale: UNESCO, Grand Pré and Tourism

As the ease of travel continues to progress, tourism has become the world's largest industry, and more attention is being placed on cultural sites as an area to expand the industry (Goeldner, McIntosh and Ritchie, 1995). Grand Pré in the Annapolis Valley of Nova Scotia realizes this trend in tourism, and in hopes of strengthening their position and attractiveness as a cultural destination, it has applied for a UNESCO World Heritage Site designation. Along with the recognition the designation would bring as a cultural destination, Grand Pré is looking to take advantage of another benefit of the designation; the belief that as a Heritage Site, there will be an increase in the level of public awareness which would in turn, spark an increase in tourist activity to the area.

This paper looks to estimate the economic impact associated with a World Heritage Site designation for Grand Pré. Given the declining trends in tourism for Nova Scotia and the Annapolis Valley, such a designation could provide a way to attract new visitors to the area, providing economic benefits for the local tourism industry. It is hoped that the analysis contained in this thesis will be relevant not only for Grand Pré and the Annapolis Valley, but for other sites around the world considering a similar strategy to help expand their tourism industry.

## Section 2:

## Literature Review

Tourism is the world's foremost economic activity and the importance of developing the industry can contribute significantly to the success of an economy. UNESCO and its World Heritage list declare there are significant economic benefits to obtaining a designation. Through an increase in tourism and global awareness, local economies surrounding cultural and natural sites should benefit from having a designation (World Heritage, 2009d). As the importance of tourism has increased, many studies have been conducted to assess the actual impact of a designation with few definitive results.

Buckley (2004) investigates the contribution of World Heritage listing to tourism in Australia. Observations in this study were extracted from several National Parks in Australia. The author attempts to make a comparison of the economic value of tourism sites before and after they were designated, and at similar unlisted sites during the same time period since other factors outside of the designation could have affected tourism as a whole. However, there are many gaps in Buckley's data that render his study incomplete. Rarely did a site have data on the total number of visitors, and the data that was used is conflicting. This is the case because tourist numbers reported by the International Visitor Survey are three times higher than the numbers obtained from on ground surveys in the same year. Buckley admits to this problem in his data, stating that "visitor numbers and origins are generally too incomplete to track historical trends except at the broadest scale."

Bojić (2007) evaluated legal and economic implications of Natural World Heritage designation at Plitvice Lakes National Park, Croatia. Bojić claims the site has important economic impacts on two counties surrounding the Park, but fails to quantify the impact or develop a model in which she bases her assumptions. Bojić also mentions the many possibilities for small family tourism development and the establishment of private accommodations as good wealth opportunities in the region. These assumptions might be true, however the research lacks any sort of statistical basis to support the assumptions that significant economic impacts occur from the designated site.

Hambrey Consulting (2007) developed a commissioned report based upon documented experience from sites around the world in order to make recommendations for maximizing the benefits of UNESCO designated areas in Scotland. They suggest that benefits vary between different sites depending on the base of the site itself and the nature of the economy. The report states four benefits a site appears to receive: enhanced leverage for funding, raising awareness, an enhanced tourism profile and enhanced opportunities for branding. There lacks any statistical data proving this to be true in Scotland, and instead looks at what kind of impacts other sites have had. It fails to reference specific impacts from the World Heritage designation and what kind of tourism growth can be expected.

Blacik (2007) assesses the under representation of Africa on the list of UNESCO World Heritage Sites. Blacik finds that a thirty percent increase in tourism can be expected in the first year alone; however, she argues that this has negative outcomes on local communities trying to maintain their cultures. Conclusions aside, this increase in tourism is not based on any statistical data; instead it comes from an interview with Hervé Barre of UNESCO, and lacks the necessary information to support the claim of a thirty percent increase in the first year after designation.

Soares et al. (2007) estimated the impact of the classification at the Portuguese World Heritage destination of Sintra. Their study is based on a comparative analysis of tourist demand before and after the designation. They assessed the visitation numbers to two palaces in Sintra between 1990 and 2004. The results revealed a lack of evidence of increased tourism numbers. The study admitted difficulties in obtaining concrete data, and stated the trouble in quantifying the entrance and exit of tourists to and from Sintra. An empirical study was also conducted to determine the level of knowledge about the classification. The results showed most respondents had knowledge of the designation prior to visiting the site and 50% admitted the classification influenced their decision to visit Sintra. This study is one of the more complete analyses of World Heritage

designation, but acknowledges complications in quantifying the impact due to difficulty in obtaining tourism visitation numbers.

The number of studies is noticeably increasing as time progresses, with most of the reviewed literature being written from 2007 onwards. The progress in developing a quantitative model of economic impact is fairly evident, however many of the studies lack sufficient data to properly assess the increase in tourism attributed to a World Heritage designation. These difficulties in quantifying the visitation of tourists to a particular designated site resulted in the inability to estimate the increase in tourism due to a designation. In each case which was reviewed, significant problems arose. In examining the shortcomings of previous studies, this paper looks to build upon their work and attempt to advance the search aimed at measuring impact UNESCO has on tourism and the local economy of a classified site.

First, the study looks for another site that had a UNESCO designation, with tourism attributes and characteristics similar to Grand Pré. This was found at the closest site geographically, Old Town Lunenburg. By quantifying the impact of UNESCO designation on the percentage of non-resident Nova Scotia visitors to Lunenburg and then applying it to the level of visitation to Grand Pré, a prediction of the impact of a UNESCO designation on tourism could be estimated. To minimize the problems of identifying and quantifying the number of tourists entering and exiting a specific study area, the increase in the percentage of visitors coming to Nova Scotia that visit Lunenburg is calculated. There exists no direct data on tourism visitation to Lunenburg before and after the UNESCO designation. Looking at the percentage change in visitors to Nova Scotia since the designation will simplify measuring the number of visitors attributable to the UNESCO designation at Lunenburg. In doing this, while taking into account other economic factors such as the US CAN exchange rate, inflation rate, and other events which would have influenced the visitation, a regression analysis is conducted to isolate the impact UNESCO has on tourism to Lunenburg. This impact on Lunenburg can then be translated to the case of Grand Pré to estimate a change in tourism due to designation. In order to determine the direct impacts of tourism spending Grand Pré has on the surrounding area, survey data will also be taken into account to measure the average spending of tourists in and around Grand Pré to develop an estimated monetary value of direct and indirect spending by tourists.

To summarize, this study aims to quantify the impact of UNESCO World Heritage designation on a tourism site in terms of visitation and visitor spending. The details of the methods adopted in this paper will be presented in the next section.

## **Section 3**

## Methods

In order to estimate the potential economic impact of the designation on Grand Pré, two tools will be used. Firstly, regression analysis will be conducted to isolate the impact a UNESCO designation on a particular site. In order to accomplish this, the case of Old Town Lunenburg will be assessed and the results will be applied to the Grand Pré site. Secondly, two hundred and seventy eight surveys were collected in the summer of 2008 asking the spending habits of individuals while visiting the site. Using this data an estimated spending average can be established to quantify the economic impact of tourism on the local economy to Grand Pré. This will be further broken down into subcategories of spending, including accommodation spending, retail spending and food and beverage spending to determine the economic impact of UNESCO for various categories. These estimates can then be applied to our estimated increase in the number of tourists visiting the site to quantify the forecasted economic impact of the designation.

#### 3.1 Regression Analysis

Regression analysis is a statistical tool used to determine the relationship between an independent variable and dependent variables. In the case of Grand Pré, we are interested in estimating the effect that UNESCO designation has upon the level of tourism to the site and surrounding area. In order to accomplish this goal, data must be assessed from a previously designated site. Old Town Lunenburg will fill this role because it is the only existing UNESCO site in Nova Scotia with data related to visitation pre and post designation. We would also expect them to be affected similarly by the fluctuations in the Canadian exchange rate and the inflation rate in Nova Scotia. These variables will be taken into account when isolating the impact of a UNESCO designation, as well as the influence other tourist events might have on the level of tourism to Lunenburg. Our regression function will be written as follows:

$$Y_t = \beta_0 + \beta_1(UNESCO_t) + \beta_2(USCANFX_t) + \beta_3(INF_t) + \beta_4(EVENT_t) + U_t$$

The goal of this regression is to isolate the  $\beta_1$  coefficient in order to quantify the impact of the UNESCO designation on tourism. Holding the other variables constant, the percentage change in tourism to Lunenburg because of UNESCO can be discovered and applied to the visitation numbers at Grand Pré in order to forecast the expected impact of a designation at the historical site of Grand Pré on visitation.

The dependent variable, *Y*, represents the percentage of visitors coming to Nova Scotia that visit Lunenburg. We explain the variation in this variable using the explanatory variables of exchange rate, UNESCO, inflation rate and the influence of other tourism events. In order to develop this variable, data was assessed from the 2004 Nova Scotia Tourism Exit Survey. Our *Y* variable of the percentage of visitors coming to Nova Scotia that visit Lunenburg was created by the following equation:

$$Y = \frac{Y_1}{Y_2} = \frac{Number of parties visiting Lunenburg}{Number of parties visiting Nova S \cot ia}$$

The numerator,  $Y_1$ , of the number of parties visiting Lunenburg was found by taking the accommodation nights sold in Lunenburg, and dividing it by the average length of stay. This was done so those groups staying more than one night were not counted twice. This number was then multiplied by the ratio of visitors to those who stayed overnight in Lunenburg so to include those visitors who came to Lunenburg but did not stay overnight. This is shown in the following equation:

 $Y_{1} = \frac{Accomodation nights sold in Lunenburg}{Average accomodation length} * \frac{Visitors to Lunenburg}{Stayed overnight in Lunenburg}$ 

The denominator,  $Y_2$ , the number of parties visiting Nova Scotia is calculated by taking the average number of visitors to Nova Scotia and dividing it by the average party size of 2.2 people (2004 Nova Scotia Exit Survey). This is shown in the following equation:

$$Y_2 = \frac{Average \ number \ of \ visitors \ to \ Nova \ S \cot ia}{Average \ party \ size}$$

This ratio of parties visiting Lunenburg to parties visiting Nova Scotia will give us the percentage of parties who visit Lunenburg of those who come to Nova Scotia.

We assume that this ratio, *Y*, and any fluctuation in the number of parties coming to Lunenburg will be reflective of changes in the number of visitors. Hence forth, rather than referring to the percentage change in the number of parties due to UNESCO designation, we will simply identify it as a change in visitation.

The USCANFX variable represents the US-Canada exchange rate, which denotes the value of CAN\$1 in terms of American Dollars. Of the estimated 2.1 million tourists visiting Nova Scotia in 2007, 223,800, or 11% of these individuals, were from the United States. This is the largest total of visitors from a foreign country, and the exchange rate can influence the decision of American tourists to visit Canada. When the Canadian dollar is strong in comparison to the United States dollar, as it has been in 2007 and 2008, the cost of visiting Canada for Americans is higher, and you would expect a smaller number of tourists visiting from the United States as compared to when the Canadian dollar is worth less. In other words this would imply a negatively correlated concurrent relationship, as the Canadian dollar appreciates in value an expected decrease in international tourists would occur.

Inflation in prices of goods and services would also contribute to the expense of visiting Nova Scotia. If inflation leads to an increase in the cost of, for example, an overnight stay at a hotel, then it would be expected to cause a decrease in visitation to the area. As the cost of goods and services rises, a negative impact on tourism would be expected.

20

In order to account for temporary increases in tourism due to particular events, the *EVENT* variable is introduced. This variable would take the value '1' if in that particular year there was a high profile tourism event that occurred in the region. Tall Ships Festivals can be given as examples of such events which brought a significantly larger portion of tourists to Lunenburg than would have otherwise occurred. A positive impact on the percentage of visitors to Lunenburg would be expected when an event occurs.

Finally, the UNESCO variable was introduced. This is a dummy variable similar to the EVENT variable, where it takes the value of 0 before the designation in Lunenburg (up until 1995), and 1 after the designation occurred in 1996. The UNESCO coefficient of  $\beta_1$ , holding all other variables constant, will generate the percentage change, on average, in visitation to Nova Scotia who visit Lunenburg due to the World Heritage Designation. This percentage change in visitation is then be applied to Grand Pré to forecast the change in tourism would be expected after a designation.

#### 3.2 Survey

In the summer of 2008, tourists were surveyed at Grand Pré and particular locations around the historic site. The survey was comprised of fifteen questions which aimed to identify the origin and age of the visitor, as well as various questions to develop a profile of their trip to Grand Pré. This survey was then used to develop an economic impact estimate of tourist spending in the area.

A total of 278 surveys were completed. In order to accurately gauge the relevance of each survey to Grand Pré, a question was asked about the influence the site had on determining their visit to the Grand Pré area. Tourists were asked to pick a point on a scale from zero to ten where zero represented no influence, and ten represented the park being the main single reason for being in the area. Only surveys where the influence of Grand Pré was greater than four were taken in to account when developing a spending profile of a visit to the park. Furthermore, only those surveys which indicated their primary reason for visiting the site were assessed. This eliminated those individuals or groups whose spending would have occurred in the absence of the site as indicated by their responses, since the site itself had very little influence on their trip to the area.

To gauge the spending impacts of tourists in particular divisions of the local economy, visitors were asked to estimate the amount they spent in various categories.

Estimated amount spent for:		
a) Cost of accommodations	a)	
b) Meals and beverages in restaurants	b)	
c) Groceries/liquor at stores	c)	
d) Vehicle rental	d)	
e) Other shopping purchases	e)	
f) Operation of private vehicle (repairs, gas, oil)	f)	
g) Recreation and entertainment	g)	
h) Inclusive travel package	h)	
i) Other (please specify)	i)	

Figure 3.2.1 Source: UNESCO Grand Pre Park Visitor Survey

Using these estimates, an average amount spent in a visit to the Park can be established. It will then be applied to the visitation numbers to quantify the impact of the tourism attributable to Grand Pré National Historic Site.

The impact will be broken down further into the various subcategories found in table 3.2.0, and placed through an input/output model to find the multiplier effect of direct spending. This will determine the indirect impacts of tourism in the area. The data will further analysed in chapter four.

## **Section 4**

## Results

#### 4.1 Data

The independent variables of UNESCO, USCANFX, INF, and EVENTS, as well as our dependent variable of the percentage change in visitors who come to Nova Scotia that visit Lunenburg, were each assessed between the years of 1990 to 2007, giving us a sample size of eighteen years. The data for the exchange rate and inflation rate was retrieved from Statistics Canada (CANSIM). The events and UNESCO variables were dummy variables taking the value of 0 in the years where the variable did not apply, and 1 when the variable was taken in to account. Table 4.0.0 denotes the descriptive statistics of each variable.

Variable	Mean	Minimum	Maximum	Standard Deviation
UNESCO	0.667	0	1	0.485
USCANFx	0.759	0.637	0.931	0.088
Inflation	1.971	1.89	2.051	0.048
Event	0.167	0	1	0.383

Figure 4.1.1 Descriptive statistics of variables

The UNESCO variable has a mean value of 0.667, implying that Old Town Lunenburg held the UNESCO designation during 66.7% of the time period covered in our sample. The average exchange rate over the time period was US 0.76 = CAN 1, the average rate of inflation was 1.97%, and tourist events occurred in 16.7% (three of eighteen) of the years covered by our sample.

#### 4.2 Regression Results

A regression was run using the aforementioned data to find the  $\beta$  coefficients and the significance of each variable. Recall that we are looking to isolate the impact of the UNESCO designation on the percentage of visitors to Nova Scotia who will go to Lunenburg.

Variable	Coefficien	t Std.	Error t-S	Statistic	Prob
Intercept	4.412	1.45	50 3.042		0.009
UNESCO	1.240	0.32	3.807		0.002
USCANFx	0.032	1.85	0.017		0.986
Inflation	-0.020	0.10	.0.186	5	0.855
Event	0.613	0.35	53 1.735		0.107
R-square	d	0.621	Mean dependent va	r 5.352	2
Adjusted	R-squared	0.504	S.D. dependent var	0.866	;
S.E. of re		0.610	Akaike info criterion	2.079	)
	ared resid	4.836	Schwarz criterion	2.327	•
Log likelił	nood	-13.712	F-statistic	5.320	)
Durbin-W	atson stat	1.436	Prob(F-statistic)	0.009	

Figure 4.2.1 Regression results

From these results we can derive our p-values and our regression equation to be:  $Y_t = 4.41 + 1.24 \text{ UNESCO}_t + 0.03 \text{ USCANFX}_t - 0.02 \text{ INF}_t + 0.61 \text{ EVT}_t$ (0.01) (0.00) (0.99) (0.86) (0.10)

The slope of the USCANFX variable is equal to 0.03, implying that a one unit increase in the Canadian dollar (CAD) will lead to a 0.03% increase in the share of Nova Scotia tourists who visit Lunenburg. The coefficient maintains an incorrect sign; an appreciation of the CAD should not have a positive impact on tourism. However, it is an insignificant impact due to the fact that the pvalue is greater than the 5% significance level.

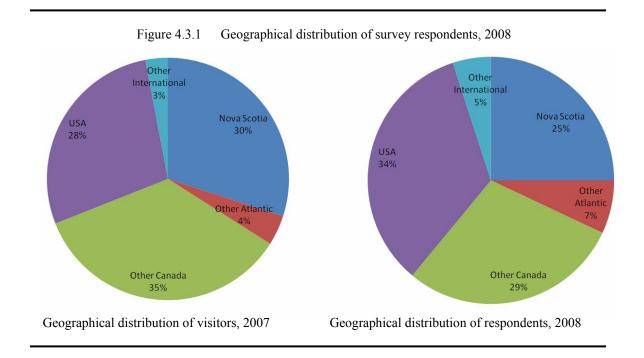
The *INF* coefficient had a value of -0.02, meaning a 0.02% decrease in the share of visitation coming to Lunenburg out of Nova Scotia, for every one percent increase in inflation. It is a statistically insignificant coefficient at the 5% level of significance.

The *EVT* coefficient indicated that a high profile tourist event in the Lunenburg region increased the proportion of visitors who come to Nova Scotia that visit Lunenburg by 0.61% on average. This variable is significant at the 10% level.

The UNESCO coefficient is found to have a  $\beta$  value of 1.24. This implies that the designation at Old Town Lunenburg has led to a 1.24% increase in the share of people coming to Lunenburg of visitors to Nova Scotia. It is statistically significant at the 5% level. Using this positive and significant value of visitation attributable to the UNESCO designation, we will compute the percentage change in tourism on Lunenburg. This info can be applied to the visitation numbers at Grand Pré in order to estimate the expected increase in tourism to the area after a UNESCO designation at the Historical Site. However, before we do this, we will analyze our Grand Pré survey data to generate the average spending per visitor.

### 4.3 Survey Results

In the summer of 2008, 284 surveys were completed at the National Park at Grand Pré. The respondent's geographical distribution is illustrated in the following charts:



Of the survey respondents, 68% of them were from outside of Nova Scotia, with the largest portion being from the United States (34%). NonAtlantic Province Canadians comprise the second largest portion of respondents, totalling 29% of the surveys. The geographical distribution of survey respondents is reflective of the actual geographical distribution of visitors to the park (collected by Parks Canada), as shown by comparing the geographical distribution of survey respondents to the geographical distribution of park visitors in Figure 4.3.0. From this we can conclude that the survey sample is an accurate portrait of the population of those who visit Grand Pré.

The survey asked for the respondent's spending while in the Grand Pré area. An average spending per visit to Grand Pré will be used to calculate the economic impact of the Historical Site on the local community, and the potential impact created through a World Heritage designation.

In order to establish the average spending by tourists visiting Nova Scotia, only surveys denoting the following characteristics were considered: (1) Surveys which reported their primary reason for visiting the area was for the historic site. (2) Surveys which reported the site's importance in their trip to the area as being equal to or greater than four on a scale of 1 to 10. (3) Respondents whose origin was outside of Nova Scotia.<sup>1</sup> This narrows the spending impacts of out-of-province survey respondents to be strictly attributable to the historical site and would have not occurred in the absence of the site. (4) Next, those surveys which reported zero spending in all of the categories are treated as a non-response and therefore are excluded from the analysis. This is due to the fact that it is very unrealistic for an out of province tourist to incur no spending

<sup>&</sup>lt;sup>1</sup> Average spending estimate is not sensitive to the inclusion of Nova Scotian visitors who came to the site and were outside of 30 minute distance.

while visiting the Grand Pré area, especially since there is an admission charge to visit the Park.

Summing the average spending made in each category, we find the total average spending per person, visiting the site of Grand Pré to be \$68.72. Using this figure, along with the UNESCO coefficient of 1.24%, we can establish an estimate of tourism visitation attributable to a World Heritage designation and the resulting economic impact on the local economy.

Spending Category	Value (CAN\$)	
Inclusive travel package	22.39	
Meals and beverages in restaurants	17.34	
Groceries/liquor at stores	2.15	
Vehicle rental	2.74	
Other shopping purchases	11.19	
Opertation of private vehicle (gas, oil)	4.84	
Recreation and entertainment	7.73	
Inclusive travel package	0.07	
Other	0.28	
Total average spending	68.72	

Figure 4.3.2 Categorized average spending

## 4.4 Tourism impact of UNESCO designation

In order to determine the percentage increase in visitation to Lunenburg, we must first find the average number of visitors to Nova Scotia that visit Lunenburg. On average, twenty percent of non-resident visitors to Nova Scotia visit Lunenburg (2004 Nova Scotia Visitors Study). This can be multiplied by the average number of visitors to Nova Scotia between the years of 2002 to 2008 (2.14 million), to find the annual number of visitors to Lunenburg over that time period.

Average visitors to Lunenburg 2002-08 = 2.14 million NS tourists \* 20% = 428,000

It is therefore estimated that the annual, average number of visitors to Lunenburg was 428,000.

Next, the increase in the number of tourists who visited Nova Scotia after the UNESCO designation in Lunenburg must be established. To do this, we take the 1.24% increase in visitation we identified using the regression model and multiply it by the average number of visitors to Nova Scotia between 2002 and 2008.

Forecasted visitors coming to Lunenburg due to UNESCO designation = 2.14 million NS tourists \* 1.24% UNESCO impact on share of NS visitors going to Lunenburg = 26,536

Using this equation, the predicted number of visitors coming to Lunenburg because of the UNESCO designation is 26,536. To find the percentage increase in visitation to Lunenburg due to the UNESCO designation, we will divide this number by the historical average of visitors to Lunenburg<sup>2</sup>.

<sup>&</sup>lt;sup>2</sup> We calculate the percentage change in visitors as opposed to just the change in visitors because Grand Pré has a different base number of visitors per year than does Lunenburg.

Impact of UNESCO designation as % of people visiting Lunenburg =  $\frac{26,536}{428,000} = 6.2\%$ 

The impact of UNESCO designation as a percentage of people visiting Lunenburg was calculated to be 6.2%. This 6.2% increase in the number of people visiting Lunenburg after the designation will now be used as our estimated increase in visitation we would expect at Grand Pré were it to receive a designation.

If successful, the UNESCO designation would occur in the summer of 2012. We will calculate two figures for visitation to Grand Pré to estimate the impact of a UNESCO designation: (1) an estimate using the historical average based on the years from 2002 to 2008 and (2) an estimate using a next period forecasted value given the trend in visitation to Grand Pré form 2002 to 2008. The historical scenario of a UNESCO designation at Grand Pré is reflective of visitation returning to where it has been in the past, rather than where it looks to be going given the current downward trend. The forecasted scenario looks at this trend and develops an estimate of visitation for 2012 with this in mind. Multiplying these visitation numbers by the impact of UNESCO designation as a percentage of people visiting Lunenburg will give us an estimated change in tourism due to the designation. Furthermore, by using the average spending per visitor, we can develop the corresponding economic impact of a UNESCO designation applicable to each scenario.

The historical scenario of visitation is found by taking the average number of visitors to the site between the years of 2002 to 2008. The average number of visitors for this time period is 45,000 people. Applying a 6.2% increase in visitation due to a UNESCO designation, to the average number of visitors to Grand Pré, our estimated increase in visitors is 2,790 more people visiting because of the designation. Taking this number of new tourists, multiplying it by our average spending per visitor of \$68.72, we find the spending of new visitors in the local economy to be approximately \$191,729.

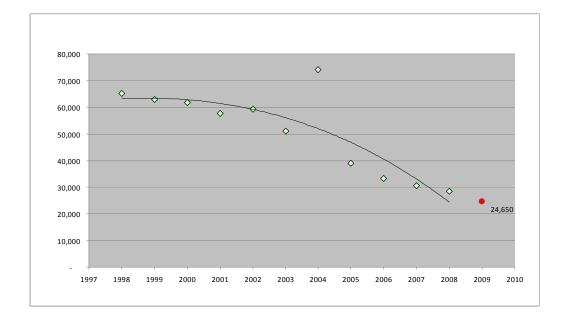


Figure 4.4.1 Number of visitors to Grand Pré with 2009 forecast

The forecasted scenario takes in to account the downward trend in tourism since 2002. To find a forecasted number of visitors for 2012, we will use a regression analysis taking into account a time trend in downward visitation and any events (such as the Congrès Mondial Acadien in 2004) that would have caused an unusual change in visitation. The time trend variable is equal to the number of years after 1998, where 1998 takes the value of 1. Given that visitation data covers 1998-2008 and that the trend is downward, it was decided that projecting visitation numbers out three years would provide an estimate that was unreasonably low. Furthermore, given that increased advertising by the National Park and media coverage garnered via the UNECO bid is likely to have a positive impact (thus impacting the existing trend), a one period projection was deemed appropriate. Therefore, in the case of 2012 visitation, the time trend variable will be equal to 12. The attractions variable is a dummy variable where years that held tourist events at Grand Pré took a value of 1; otherwise it is equal to zero. The forecasted year was given the value of 0 for this variable. The regression equation and results will be:

Forecasted visitation to Grand 
$$Pré = \beta_0 + \beta_1(timetrend) + \beta_2(attraction)$$
  
= 72,508 - 3,988(12) + 29,000(0)  
= 24,652

When considering the downward trend in visitation and the effect of other attractions, the predicted visitation to Grand Pré historical park is equal to 24,652. Our 6.2% forecasted increase of visitors for 2012 is then 1,530 more people visiting the site because of a UNESCO designation. A summary of the historical and forecasted impacts is found in figure 4.4.2.

	Impac	ts
Trends:	Historical (2002-2008)	Predicted (2012)
Average number of Visitors to Grand Pré	45,000	24,650
Increase in number of visitors (Average * 6.2%)	2790	1530
Average spending per visitor	\$68.72	\$68.72
Spending of new visitors	\$191,729	\$105,142
Total visitor spending Grand Pré	\$2.7 million	\$1.5 million

Figure 4.4.2 Tourism and economic impact estimates for Grand Pré

We find that a UNESCO World Heritage designation would have a considerable economic impact on the Grand Pré site and surrounding area (ranging from approximately \$100,000 to \$200,000 under the forecasted and historic visitor estimates respectively). The spending of new visitors at Grand Pré constitutes a 7% increase in spending associated with the Site. A sensitivity analysis on the percentage increase in visitation will now be performed to discover an estimated low and high amount of visitation to the site and the economic impact of both scenarios. The multiplied impacts of the spending of new visitors via an input-output model will also be assessed.

#### 4.5 Sensitivity Analysis

A confidence interval of our dependent variable was constructed to find a low and high estimate for the percentage increase in visitation to Lunenburg under each of the historical and forecasted scenarios. The confidence interval was done at the 95% level, implying that in 95 out of 100 samples, the interval will contain the mean population number of visitors.

Our low estimate for the percentage increase due to UNESCO is 2.75% and our high estimated percentage increase was 9.80%. The same impact analysis for visitation and spending due to UNESCO, as previously developed, can be constructed with high and low values.

Figure 4.5.1 Direct impacts of UNESCO designation

		Sensitivity	y Analysis	
Trends:	Hist	orical	Pred	licted
	low	high	low	high
Average number of visitors to Grand Pré	45,000	45,000	24,650	24,650
Increase in number of visitors	1,238	4,410	678	2,416
Average spending per visitor	\$70.00	\$70.00	\$70.00	\$70.00
Spending of new visitors	\$86,660	\$308,700	\$47,460	\$169,120

Following the same process as in the previous section, we can determine the low and high spending estimates of new visitors to Grand Pré. Taking the historical average of 45,000, we will first find the increase in number of visitors. Multiplying 45,000 by our low estimate of a 2.75% increase in visitation due to UNESCO, and our high estimate of a 9.8% increase in visitation due to UNESCO, we discover the increase in number of visitors to have a low estimate of 1,238 and a high estimate of 4,410. The low estimate of new visitors will spend approximately \$86,700, and the high estimate will spend \$308,700.

Using our forecasted number of visitors for 2012 of 24,650, the process can be repeated to find visitation increase to be a low of 678 and a high of 2,416, spending an estimated low of \$47,460 and a high of \$169,120.

#### 4.6 Assessing Multiplied Impacts via an Input-Output Model

In order to estimate the direct, indirect and induced impacts of the exogenous change in spending due to a UNESCO designation, an input-output model will be used. This will estimate both how the spending of new tourists will be divided between the various divisions of the economy, as well as the income generated by visitor spending. The re-spending of income generated by visitor spending is included in the final total spending generated figure. The spending division was done in the historical and predicted scenario described in Section 4.4, as well as using both our high and low estimated spending for both scenarios explained in Section 4.5. The model will be further explained in the forthcoming sections.

#### 4.6.1 The Input-Output Framework

Input-output (I/O) analysis attempts to quantify, at a point in time, the economic interdependencies of an economy. I/O accounting is a framework that explicitly recognizes interdependencies among productive industries of the

economy and the elements of final demand. Final demand is the demand for goods and services consumed directly by ultimate consumers. Final goods and services are referred to as final because they are not put back into the production process to make some other good. The interdependencies are characterized by the inter-industry structure, which shows the inputs that are combined to produce output. The I/O analysis framework is similar to a financial accounting framework that tracks purchases of and expenditures on goods and services in dollars. The I/O framework traces the dollar flows between businesses and between businesses and consumers in an economy.

The input-output model is summarized below in matrix form.

$$X^* = (1 - A^*)^{-1} F^*$$

Where:

 $X^* =$  the vector of total output

 $(1-A^*)^{-1}$  = the closed model total requirements matrix (Leontief inverse)

 $F^*$  = vector of final demand changes associated visitor spending

#### 4.6.2 The Kings County Input-Output Model

The Kings County input-output model was developed in 2001 by Dr. Brian Vanblarcom of the Economics Department at Acadia University. The Nova Scotia input output (I/O) model forms the basis of the Annapolis Valley I/O model. The provincial I/O model for Nova Scotia is based on Statistics Canada data and produced by CANMAC Economic Consulting Ltd. The provincial I/0 direct requirements matrix was obtained from the NS Department of Finance and adjusted via employment based location quotients (LQ) to approximate the Annapolis Valley economy. The location quotient in this case is a measure comparing the concentration of an industry in Kings County and its concentration in the province of Nova Scotia as a whole.

Location quotients were calculated for each industry (excluding households). The rows of the direct requirements matrix are adjusted based on the LQ values. It is assumed that all wage payments are made to county residents, profits are treated as leakages and no adjustment is made for commuters. After adjusting the direct coefficients via the location quotients, the model is transformed into the total requirement matrix via the Leontief inversion technique described earlier. Given changes in final demand generated by the UNESCO designation, the model can be solved to estimate indirect and induced impacts on the local economy.

The model is closed with respect to households. In the standard or open model, household consumption is a column vector located in final demand and household income (comprised of wages/salaries/profits and other income) is a row vector contained in value added. When the model is closed with respect to households, the household row and column vector are incorporated into the endogenous (inter-industry) matrix. The processing sector is therefore expanded to include households as an industry and the inter-industry matrix reveals the relationships between the household industry and all other industries. As a result, the household sector is no longer exogenous but is now part of the internally determined portion of the model and therefore endogenous. The inclusion of households in the processing sector assumes part of the analysis is to assess not only the impacts of inter-industry purchases but also the effects of household spending on the economy.

The closed model allows the direct, indirect and induced effects of an exogenous change to be captured. The inclusion of households in the interindustry portion of the table results in multipliers that reflect not only the direct and indirect purchases from the household industry (labour inputs) by other industries but incorporates the effects of household income being re-spent in the economy. The economic activity resulting from the re-spending of income generated by the direct and indirect effects is known as the induced effect. The induced impacts are additional expenditures resulting from increased income brought about by increases in final demand.

One assumption inherent in the induced effects is that household income flows to residents and these residents spend their new income following the pattern of expenditures identified in the household expenditure column of the inter-industry matrix. Given the assumed leakages from the local economy (related to production of goods and industry profits), the closed model is most applicable due to its ability to capture the induced effects associated with the respending of income created via the direct and indirect effects.

#### 4.6.3 **Converting Expenditures to Final Demand Changes**

Visitor expenditures therefore need to be converted to final demand changes by accounting for wholesale, retail and transportation margins, as well as identifying direct leakages related to non-local production and taxes. Details of the conversions of visitor expenditures to final demand changes are discussed below.

#### Sales Tax Adjustments:

Most goods and services in Kings County are subject to the GST tax of 13 percent collected at the point of sale and remitted to the federal and provincial governments. The GST is a value added tax. Retailers add it to the price of goods sold. Businesses pay the GST on goods received, charge GST on their sales and remit the difference to the government. Some products, such as food items purchased at grocery stores are exempt from the GST. There is no GST charged on gasoline retailed to consumers. For gasoline, all taxes are levied at the prod ucer level and included in the cost of gas sold to retailers. To account for GST leakages outside the local economy, tourist expenditures for all categories are reduced by the applicable GST rate when converting sales figures to local final demand.

#### Trade Margin Adjustments:

Visitor expenditures are equal to output attributable to visitors for all tourism expenditures except that associated with retail trade. Output generated by tourist retail spending is limited to the trade margins (the difference between the price charged for the good and the cost of acquiring that good). The margining process involves multiplying the value of retail sales by the wholesale and retail margins wholesale and retail trade industries respectively. The aggregate retail trade industry margin (adjusted for direct leakages via location quotients) is 25.7 percent (of the purchaser price) and the aggregate wholesale trade margin is 14.6 percent. Retail sales expenditures, less wholesale and retail trade margins, are usually adjusted for transportation margins with the remainder (the producer price) being apportioned to the producing industry (usually manufacturing). In this model, since all goods sold are assumed to be imported into the region, leakages associated with transportation margins and non-local production are accounted for by treating the cost of the goods sold as imports.

Spending Category	Value (CAN\$)
Inclusive travel package	22.39
Meals and beverages in restaurants	17.34
Groceries/liquor at stores	2.15
Vehicle rental	2.74
Other shopping purchases	11.19
Operation of private vehicle (gas, oil)	4.84
Recreation and entertainment	7.73
Inclusive travel package	0.07
Other	0.28

Total average spending

68.72

#### Figure 4.6.1 Total direct visitor spending

	Hist	orical	Prec	licted
	low	high	low	high
Accommodations Meals and beverages in	\$27,719	\$98,740	\$15,180	\$54,094
restaurants	\$21,467	\$76 <i>,</i> 469	\$11,757	\$41,893
Groceries/liquor at stores	\$2,662	\$9 <i>,</i> 482	\$1,458	\$5,194
Vehicle rental	\$3,392	\$12,083	\$1,858	\$6,620
Other shopping purchases	\$13,853	\$49,348	\$7,587	\$27,035
Operation of private vehicle (gas)	\$5,992	\$21,344	\$3,282	\$11,693
Recreation and entertainment	\$9,570	\$34,089	\$5,241	\$18,676
Inclusive travel package	\$87	\$309	\$47	\$169
Other	\$334	\$1,191	\$183	\$652
Total	\$85 <i>,</i> 075	\$303,055	\$46,592	\$166,028

Figure 4.6.1 denotes how the direct spending of new tourists due to a UNESCO designation at Grand Pré is divided amongst all of the spending categories in the Survey. Accommodations would receive the greatest impact of visitor spending, followed by food and beverage purchases in restaurants.

Figure 4.6.2 shows the direct visitor spending, combined with the indirect and induced spending, attributable to a UNESCO designation at Grand Pré, would be divided among industries. The accommodation and food and beverage services would see the greatest impact from visitor spending, followed by retail trade. Total spending is estimated to range from approximately \$100,000 to \$300,000 under the historical scenario and \$50,000 to \$175,000 under the projection scenario.

i igure 1.0.2 i etur aneet, maneet ana maaeea visitor spenamg	Figure 4.6.2	Total direct, indirect and induced visitor spending
---	--------------	---

_	Historical		Predicted	
	low	high	low	high
Division A - Agricultural and related services	\$779	\$2,775	\$427	\$1,512
Division B - Fishing and trapping	\$29	\$105	\$16	\$57
Division D Division C – Logging/forestry	\$195	\$693	\$107	\$380
Division D - Mining, quarrying and oil wells	\$54	\$194	\$30	\$106
Division E- Aggregate Manufacturing	\$2,639	\$9,399	\$1,445	\$5,149
Division F - Construction industries	\$608	\$2,164	\$333	\$1,186
Division G - Transportation and storage	\$1,128	\$4,017	\$618	\$2,200
Division H - Communication and other utilities	\$2,411	\$8,590	\$1,321	\$4,706
Division I - Wholesale trade industries	\$5,322	\$18,959	\$2,915	\$10,387
Division J - Retail trade industries	\$9,762	\$34,775	\$5,346	\$19,052
Division KLN Finance, Insurance, Real Estate	\$6,950	\$24,756	\$3,806	\$13,562
Division M - Business service industries	\$1,164	\$4,145	\$637	\$2,271
Division O - Educational services	\$13	\$46	\$7	\$25
Division P - Health and social service industries	\$564	\$2,008	\$309	\$1,100
Division Q - Accommod/food/beverage services	\$44,483	\$158,458	\$24,361	\$86,810
Division R - Other Services industries	\$13,011	\$46,348	\$7,127	\$25,392
Total Spending Generated	\$89,112	\$317,443	\$48,803	\$173,904
Total Income Generated	\$37,336	\$132,997	\$20,247	\$72,86

### Section 5

#### Conclusion

Tourism is the world's foremost economic activity, surpassing other major industries such as autos, steel, electronics and agriculture. The World Travel & Tourism Council estimates the contribution of tourism and travel to gross domestic product in 2009 to be \$US 5,474 billion (World Travel & Tourism Council, 2009). This translates into 219 million jobs around the world. With this said, the importance of tourism is undeniable, and the study of tourism economics is relevant even on the smallest scale.

"Every job in tourism generates three more jobs in businesses supplying goods and services to the industry. Furthermore, this business creates more tax dollars proportionate to its size than does any other industry (Goeldner et Al, 1995)."

One of the principal attractions for many tourists is the presence of cultural and historical sites. This trend in tourism to historical sites has been recognized by many, including the United Nations Education, Cultural and Scientific Organization (UNESCO), who developed the World Heritage List to commemorate cultural and natural destinations with outstanding value to humanity.

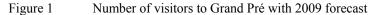
Grand Pré is fortunate enough to have been the home of the Acadian people and their culture in the late 17<sup>th</sup> century. In 1956, a National Historic Site was declared at Grand Pré to commemorate the Acadian history of the area.

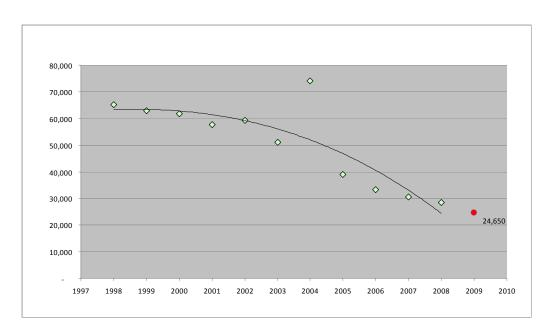
In combining Grand Pré with a UNESCO World Heritage designation, the goal is to expand a tourism market with significant positive impacts for the site and the local community. The purpose of this study was to quantify the visitation and economic impact a UNESCO designation could bring to Grand Pré.

This study took an empirical approach in attempting to quantify the impact of UNESCO World Heritage designation on a tourism site, using accommodation statistics from the Lunenburg Site, visitation figures to Nova Scotia, and a 2004 visitor study which identified the proportion of non-resident visitors to Nova Scotia that visited Lunenburg.

The estimated impact on visitation was developed using a regression analysis which estimated the percentage increase in visitation to Lunenburg attributable to the UNESCO designation. This quantified an estimate of the potential increase in tourism to the area due to UNESCO designation. Survey data was used to develop the average spending per visitor to Grand Pré. By applying this increase in spending to our estimated increase in visitation, we looked to quantify the economic impact a UNESCO designation would have on the local economy around Grand Pré.

The regression analysis, observing a time period covering both before and after the designation at the site, while taking into account other potentially influential variables on tourism, estimated a 1.24% increase in the share of tourists visiting Nova Scotia who go to Lunenburg. This figure was then transformed to a percentage change in visitors to Lunenburg due to UNESCO designation, which was found to be a 6.2% increase. Applying this increase in visitation at Lunenburg, to Grand Pré, we were able to estimate the increase in the number of tourists to the site. Survey data provided average per visitor expenditure figures attributable to Grand Pré to be \$68.72. Combining these elements generated an economic impact assessment of a UNESCO designation on the local economy encompassing Grand Pré National Park. The estimate contained two scenarios related to historic visitation figures and forecasted visitation figures for Grand Pré. The two scenarios were then combined with high and low estimates for visitor spending to produce four scenarios as shown in Table





	Sensitivity Analysis			
Trends:	Hist	orical	Pred	licted
	low	high	low	high
Average number of visitors to Grand Pré	45,000	45,000	24,650	24,650
Increase in number of visitors	1,238	4,410	678	2,416
Average spending per visitor	\$70.00	\$70.00	\$70.00	\$70.00
Spending of new visitors	\$86,660	\$308,700	\$47,460	\$169,120

#### Table 1 Direct impacts of UNESCO designation

Figure 4.6.2 Total direct, indirect and induced visitor spending

	Hist	orical	Prec	dicted
_	low	high	low	high
Division A - Agricultural and related services	\$779	\$2,775	\$427	\$1,512
Division B - Fishing and trapping	\$29	\$105	\$16	\$57
Division D Division C – Logging/forestry	\$195	\$693	\$107	\$380
Division D - Mining, quarrying and oil wells	\$54	\$194	\$30	\$106
Division E- Aggregate Manufacturing	\$2,639	\$9,399	\$1,445	\$5,149
Division F - Construction industries	\$608	\$2,164	\$333	\$1,186
Division G - Transportation and storage	\$1,128	\$4,017	\$618	\$2,200
Division H - Communication and other utilities	\$2,411	\$8,590	\$1,321	\$4,706
Division I - Wholesale trade industries	\$5,322	\$18,959	\$2,915	\$10,387
Division J - Retail trade industries	\$9,762	\$34,775	\$5,346	\$19,052
Division KLN Finance, Insurance, Real Estate	\$6,950	\$24,756	\$3 <i>,</i> 806	\$13,562
Division M - Business service industries	\$1,164	\$4,145	\$637	\$2,271
Division O - Educational services	\$13	\$46	\$7	\$25
Division P - Health and social service industries	\$564	\$2,008	\$309	\$1,100
Division Q - Accommod/food/beverage services	\$44,483	\$158,458	\$24,361	\$86,810
Division R - Other Services industries	\$13,011	\$46,348	\$7,127	\$25,392
	\$89,112	\$317,443	\$48,803	\$173,904

Various policy implications for Grand Pré can be taken away from this study. The most important implication being that the UNESCO designation has the ability to offset, to some degree, the declining tourism industry in the Grand Pré area of Annapolis Valley by attracting visitors. Given the downward trend in tourism to Grand Pré emphasized throughout this paper, a 6.2% increase in tourism could cushion forecasted declines in visitation. The economic impacts associated with this increase in tourism and the spending of visitors could also generate considerable income for local tourism related small businesses in the area.

A UNESCO designation can also act as a basis of advertising for the Site. A UNESCO World Heritage designation is a very recognizable title and can be used to promote visitation to the area on a national and international scale.

On February 17<sup>th</sup>, 2009, the bid proposal to have Grand Pré designated received a major financial boost as the three levels of the Canadian government committed to contributing CDN\$1.3 million to the project. This symbolizes both the significance of the National Historic Site of Grand Pré, as well as the tourism industry to the Nova Scotian economy. In committing this amount to the bid proposal, the government has also recognized the potential impacts of a

UNESCO designation and the importance of rural tourism in Nova Scotia. The government wants to take the opportunity to try and improve the attractiveness of the Grand Pré area and the Annapolis Valley to tourists. An effective advertising campaign featuring the UNESCO designation may allow Grand Pré to return to its historic average (1998-2008) for visitors. Doing so, would mean about 4,000 more visitors and could provide an injection of over \$300,000 per year into the local economy. In conclusion, the UNESCO designation at the National Historic Site of Grand Pré could have considerable positive economic impacts for the Site and local economy for years to come.

### **Literature Cited**

- Goeldner, Charles R., McIntosh, Robert W., & Ritchie, J.R. Brent (1995). *Tourism: Principles, Practices, Philosophies* (Seventh Edition). New York, New York, USA: John Wiley & Sons, Inc.
- Johnston, A.J.B., & Kerr, W.P. (2004). *Grand-Pré: Heart of Acadie*. Halifax, Nova Scotia, Canada: Nimbus Publishing Limited.
- Jones, Phillip W. & Coleman, David (2005). *The United Nations and Education: Multilateralism, development and globalization*. New York, New York, USA: Routledge Falmer
- Nova Scotia Department of Tourism, Culture and Heritage. (2009a). *About Nova Scotia*, 2009, from http://novascotia.com/en/home/aboutnovascotia/default.aspx
- Nova Scotia Department of Tourism, Culture and Heritage. (2009b). Nova Scotia Long-Term Marketing Plan: Executive Summary.
- Nova Scotia Department of Tourism, Culture and Heritage. (2009c). *About Nova Scotia: History* & *Heritage*, 2009, from <u>http://novascotia.com/en/home/aboutnovascotia/historyheritage/default.aspx</u>
- Nova Scotia Department of Tourism, Culture and Hertiage, (2008d). A Treasure Past, A Precious Future: A Heritage Strategy for Nova Scotia 2008-2013.

Parks Canada. (1985). Management Plan: Grand-Pré National Historic Park.

Stats Canada. (2009). From http://www.statcan.gc.ca/

Tourism Insights. (2008) from <u>http://www.gov.ns.ca/tch/pubs/insights/AbsPage.aspx?siteid=1&lang=1&id=1</u>

UNESCO, (2009a). What is it? What does it do? About UNESCO. from <u>http://portal.unesco.org/en/ev.php-</u> <u>URL\_ID=3328&URL\_DO=DO\_TOPIC&URL\_SECTION=201.html</u> World Heritage, (2009a). About World Heritage, 2009, from http://whc.unesco.org/en/about/

World Heritage, (2009b). World Heritage List, 2009, from http://whc.unesco.org/en/list

World Heritage, (2009c). Old Town Lunenburg, 2009, from http://whc.unesco.org/en/list/741

World Heritage, (2009d). Benefits of Ratification, 2009 from http://whc.unesco.org/en/164/

World Travel and Tourism Council (2009). *Tourism impact data and forecasts*, 2009 from <u>http://www.wttc.org/eng/Tourism Research/Tourism Economic Research/</u>

## Appendices: Introduction and Hi-Lights

This section of the study contains appendices A-D. These appendices provide a brief overview of some key questions regarding visitors (defined as those living more than a 30 minute drive away) to attractions in Grand-Pré as follows:

Appendix A: Grand-Pré National Park

Appendix B: Grand-Pré Winery

Appendix C: Evangeline Beach

Appendix A: Evangeline Restaurant

Appendix A is based on 257 completed questionnaires and contains more details relative to the others. Appendices B, C and D are based on significantly fewer questionnaires and contain less detail.

#### Hi-Lites Appendix A: Grand-Pré National Park Surveys (257 respondents)

- 70 percent of international visitors indicated visiting Grand-Pré National Park was the primary purpose of their visit to this area.
- Approximately 36 percent of Non-Nova Scotia Canadian visitors indicated visiting Grand-Pré National Park was the primary purpose of their visit to this area.
- 36% of international visitors found out about Grand-Pré National Park via "Guides/Books," followed by "Family/Friends" and 'Tour Company" at 21%.
- 86% of New Brunswick (NB)/Price Edward Island (PEI) visitors found out via "Family/Friends"
- 33% of Non-Maritime Canadian visitors found out via "Family/Friends," followed by "Guides/Books," (26%) and "Road Signs" at (16%).
- 70% of visitors indicated they visited/planned on visiting other attractions in the area, ranging from 80% for international visitors to 47% for NB/PEI visitors.
- Winery, Beach and Restaurant were the three most common attractions comprising 34%, 29% and 9% respectively of the responses.
- Common themes related to "What Amenities would enhance Visit?" included; better signage, more places to eat/shop.

#### Hi-Lites Appendix B: Grand-Pré Winery Surveys (34 respondents)

- 40% of respondents indicated that visiting the winery was the primary purpose for their visit to the area.
- 55% of visitors who indicated they visited/planned to visit other attractions in the local area indicated Grand-Pré National Park, followed by "visiting other wineries" with 17%.
- Common responses related to "What Amenities would enhance Visit?" included; "more wineries," "winery tours," "children attraction," "picnic areas."

#### Hi-Lites Appendix C: Evangeline Beach Surveys (37 respondents)

- Only 10% of respondents indicated that visiting "the Beach" was the primary purpose for their visit to the area.
- 50% of visitors who indicated they visited/planned to visit other attractions in the local area, indicated Grand-Pré National Park, followed by Grand-Pré Winery (23%) and Evangeline Restaurant (19%)
- Common themes related to "What Amenities would enhance Visit?" included; "easier access to beach" (stairs/boardwalk), "washroom facilities at beach," "more picnic areas" and "restaurant at beach."

#### Hi-Lites Appendix D: Evangeline Restaurant Surveys (51 respondents)

- 20% of respondents indicated that visiting "the Restaurant" was the primary purpose for their visit to the area.
- About 50% of respondents indicated it was their first visit to the restaurant.
- 42% of visitors who indicated they visited/planned to visit other attractions in the local area, indicated Grand-Pré National Park, followed by Grand-Pré Winery at 30%.
- Common responses related to "What Amenities would enhance Visit?" included; "more picnic areas, "more dining options," "better signage," "bigger wine store/more wineries/more wine events."

## Appendix A

The following tables are comprised of the questionnaires completed by visitors (non-local residents) at Grand-Pré National Park. Visitors are defined as those living more than a 30 minute drive away. Valid percents refer to column totals (excluding NR = no response and ? = unsure, where applicable).

	111 cut		
Group	Primary Reason Yes	Primary Reason No	•
Non-local NS counts	30	16	6.2
		-	0.2
Non-local NS valid %	65	35	
NB/PEI counts	6	11	5.3
NB/PEI Valid %	35	65	
-			
Other Canada counts	28	47	5.3
Other Canada Valid %	37	63	
USA/International	61	36	7.8
USA/International Valid			
%	70	30	
/0	70	30	
Total counts	125	110	
Valid %		47	
	53	47	

# Table A1: Was Grand-Pré National Park the Primary Reason for Visiting Area?

# Table A2: Planned to Visit Grand-Pré National Park Before Coming to the Area?

Group	Yes	No
Non-local NS counts	43	5
Non-local NS valid %	90	10
NB/PEI counts	10	9
NB/PEI Valid %	53	47
Other Canada counts	47	31
Other Canada Valid %	60	40
USA/International	85	21
USA/International Valid %	80	20
Total counts	185	66
Valid %	74	26

Group	Yes	No
Non-local NS counts	19	29
Non-local NS valid %	40	60
NB/PEI counts	12	5
NB/PEI Valid %	71	29
Other Canada counts	58	19
Other Canada Valid %	75	25
USA/International	97	13
USA/International Valid S	88	12
Total counts	186	66
Valid %	74	26

### Table A3 First Visit Grand-Pré National Park?

Group	Friends/ Family Word of Mouth	TV Books Guides Maps	Passing By/ Road Signs	Tourist Info Tour Center	Co.	Internet	Info at Local Accom /Other Attraction
Non-local NS counts Non-local NS valid	10	3	1				
%	77	23					
NB/PEI counts	12	2					
NB/PEI Valid %	86	14					
Other Canada							
counts Other Canada Valid	18	13	9	4	4	2	5
%	33	24	16	7	7	4	9
USA/International	21	36	4	9	21	5	5
USA/Int. Valid %	21	36	4	9	21	5	5
Total counts	61	54	14	13	25	7	10
Valid %	33	29	8	7	14	4	5

### Table A4 How Did You Find Out About Grand-Pré National Park?

	Planned to	Visit Ot	her Attractions
Group	Yes	No	NR/?
Non-local NS counts	35	15	0
Non-local NS valid %	70	30	
NB/PEI counts	8	9	3
NB/PEI Valid %	47	53	
Other Canada counts	46	28	4
Other Canada Valid %	62	38	
USA/International	85	21	2
USA/International Valid %	80	20	
Total counts	174	73	9
Valid %	70	30	

### Table A5 Planned to Visit Other Attractions While in the Area?

	Attractions Planning to Visit					
					Hiking/ Biking	,
Group	Winery	Beach	Restaurant	Camping	Trails	Other
Non-local NS counts	4	6	1	1	1	1
Non-local NS valid %	29	43	7	7	7	7
NB/PEI counts	4	5	4	2	0	0
NB/PEI Valid %	27	33	27	13	0	0
Other Canada counts	25	19	7	8	5	5
Other Canada Valid %	36	28	10	12	7	7
USA/International	21	15	2	1	1	16
USA/International Valid S	38	27	4	2	2	29
Total counts	54	45	14	12	7	28
Valid %	34	29	9	8	4	18

### Table A6 What Other Attractions Visited/Planned to Visit While in the Area?

Note: The single "Other" for Non-local NS visitors was "Cross Location."

	Counts	Percent of Other
Lookoff	1	14
Tangled Garden	2	29
Dykes	1	14
Just US Coffee	2	29
Halls Harbour	1	14
Totals	7	100

# Table A7 Non-Maritime Canadian Visitors:Other Local Attractions Visited/Planned to Visit?

# Table A8 International Visitors:Other Local Attractions Planned to Visit?

	Counts	Percent of Other
Tangled Garden	2	10
Look off	2	10
Just Us Coffee	1	5
Church	1	5
Farm market	1	5
Acadia	2	10
Wolfville	2	10
Historic Houses	1	5
Cape Split	2	10
Halls Harbour	1	5
Cross Location	2	10
Dykes	3	15
Totals	20	100

#### Table A9 What amenities would enhance Visit? Non-local NS Visitors

Free entrance to the park for Acadians
Drive Through Tim Horton's
Restaurant at Evangeline Beach
Acadian food and entertainment
Kids facilities at the beach, picnic spot
Acadian food and music
More Acadian activities - music and food
Coffee place in the area
More eateries and shops to visit
More recreation opportunities
Side walks and trials
Recreation Opportunities, Picnic spot, public washrooms
Better Signs and more Information
Don't know if I like all the changes
Bike maps, trails by break area- spot to stop @ beach
Swimming Spot
Nothing (3)

### Table A10 What amenities would enhance Visit? NB/ PEI Visitors

### Table A11 What Amenities would enhance Visit? (Non-NB/PEI)Canadian Visitors

Better map of area to find things.
Nothing except better signage in NS
Signs are very important, be able to see them clearly
Higher quality map of shore
Better Marked - More road signs, not enough focus on church
Better/more visible signs
Swimming places, walking, hiking/biking/ trails
Bike trails, bike trail info, public washrooms, rain or shine picnic areas
Walking/Biking Trails
More biking/hiking trails and maps for them
More free walking trails - historic area
More available info on bird watching
Ice Cream shop, snacks, places for kids
Kids activities, picnic area
Children's Activities, Picnic Parks
Childrens' amenities, more places for lunch, picnic parks
More exciting - water park - fun for kids/teens
Restaurant at beach, facilities on beach
More restaurants, bigger selection
Restaurant at beach, facilities on beach
Café at the beach
Picnic Areas
More water access, restaurants
Wineries better promoted
winery tour
Wine Event
Wine Tours
Wedding location expansion (the Winery)
Starbucks
Longfellow's poems on display in Visitor's Centre
More Antique Stores
Nothing (6)

# Table A12 What Amenities Would enhance Visit?USA/International Visitors

Bushes trimmed around signs, can't see them well on road.

More directional signage, more street signs

Better signs and directions

Better Signs

Better signs - hard to find things

More Directions, better maps. More information on where to go and what to do

Maps and Signage

Better directions, biking/walking trails

Maps, info on churches, services

Snack Spot at Park

Restaurant or café close by

A restaurant in walking distance of the campground, walking trails, biking, trails, where to rent

Spot for lunch on the water maybe

Nice place for lunch, walking trails

Refreshment Area of Coffee shop

Café, more shops for local products and antiques

Can't find little shops - souvenirs, gifts

Open more historic houses to the public, model Acadian home and an area for refreshments. more shopping stores

Music and Entertainment in the Evenings

More Acadian Traditions

Golf

Music

Great audio and visual presentations

More info on what there is in the area in Halifax

No fee to get into park

Lower Prices

Nothing (14)

## **Appendix B**

The following tables are comprised of the questionnaires completed by visitors (non-local residents) at the Grand-Pré Winery. Visitors are defined as those living more than a 30 minute drive away. Valid percents refer to row totals (excluding NR = no response and ? = unsure, where applicable).

Group	Primary Reason Yes	Primary Reason No	Primary Reason NR/?	Importance Rating (of 10) Attraction/Visit
P				
Non-local NS counts	2	3	0	4.7
Non-local NS valid %	40	60		
Non - NS counts	12	17	2	5.8
Non – NS Valid %	41	59		
Total counts	14	20		
Valid %	41	59		

# Table B1 Was Visiting the Grand-Pré Winery the PrimaryReason for Visiting Area?

	Fi	irst Visit	t		
Group	Yes No NR/?				
Non-local NS counts	2	3			
Non-local NS valid %	40	60			
Non - NS counts	23	8			
Non – NS Valid %	74	26			
Total counts	25	11			
Valid %	69	31			

### Table B2 First Visit Grand-Pré Winery?

#### Table B3 What Other Attractions Visited/Planned to Visit While in the Area?

		Att	ractions Plan	ning to Visi	t	
					Hiking, Biking	/
		National				
Group	Beach	Park	Restaurant	Camping	Trails	Other
Non-local NS counts	1					
Non-local NS valid %	100	0				
Non - NS counts	3	16	1	1		7
Non – NS Valid %	11	57	4	4		25
Total counts	4	16	1	1		7
Valid %	14	55	3	3		24

Note: "Other" For Non-NS visitors: "Other Wineries "(5), Tangled Garden" (2), "Just US Coffee" (1).

### Table B4 What amenities would enhance Visit? Non-local NS Visitors

More Wineries	
More Wineries	
Picnic Park for Kids	
Picnic area at beach	
Nothing	

#### Table B5 What amenities would enhance Visit? Non- NS Visitors

Winery events, more festivals
More winery cafes/restaurants, events
Wine tasting gatherings
Clearer map of all wineries, a winery tour
Place to see how wine is being made - hands on/stomp on
Restaurant open at beach and facilities like a boardwalk
Picnic Areas
Children's Park
Children attractions, biking trails
Nightly Entertainment
Music Events
Park for Dogs
Better Signage
Better Advertising for Canada, not even in the CAA Book
Nothing (2)

# Appendix C

The following tables are comprised of the questionnaires completed by visitors (non-local residents) at Evangeline Beach. Visitors are defined as those living more than a 30 minute drive away. Valid percents refer to row totals (excluding NR = no response and ? = unsure, where applicable).

Group	Primary Reason Yes	Primary Reason No	Primary Reason NR/?	Importance Rating (of 10) Attraction/Visit
Non-local NS counts	3	9	1	3.6
Non-local NS valid %	25	75		
Non - NS counts	2	23	0	2.7
Non – NS Valid %	35	65		
Total counts	5	32		
Valid %	14	86		

# Table C1 Was Evangeline Beach the Primary Reason for Visiting Area?

### Table C2 First Visit Evangeline Beach?

<b>M</b>		
Yes	No	NR/?
2	10	
23	77	
18	7	
72	18	
21	17	
55	45	
	18 72 21	23     77       18     7       72     18       21     17

		Attı	ractions Plann	ning to Visit	Visit				
					Hiking, Biking	/			
		National							
Group	Winery	Park	Restaurant	Camping	Trails	Other			
Non-local NS counts	3	2	2			1			
Non-local NS valid %	38	25	25			13			
Non - NS counts	3	11	3			1			
Non – NS Valid %	17	61	17			6			
Total counts	6	13	5			2			
Valid %	23	50	19			8			

### Table C3 What Other Attractions Visited/Planned to Visit While in the Area?

Note: The single "Other" for Non-local NS visitors was "Halls Harbour" and "Look-off" for Non-NS visitors.

#### Table C4 What amenities would enhance Visit? Non-local NS Visitors

Changing areas, washrooms, stairs at beach
Beach area for swimming, stairs to get down
Boardwalk and stairs for beach
At the beach stairs,
Stairs to beach, rinse-off spot, small boardwalk.
Better way to get down to the beach
Open restaurant at beach
Restaurant here open for lunch
Open restaurant
More Picnic spots,
More Picnic Spots
Walking, hiking, biking trails in area
Biking path throughout whole area.
Bird maps, events, activities
Recycling bins, washrooms
Nothing (2)

#### Table C5 What amenities would enhance Visit? Non- NS Visitors

Changing areas, washrooms, stairs at beach
Beach area for swimming, stairs to get down
Boardwalk and stairs for beach
At the beach stairs,
Stairs to beach, rinse-off spot, small boardwalk.
Better way to get down to the beach
Open restaurant at beach
Restaurant here open for lunch
Open restaurant
More Picnic spots,
More Picnic Spots
Walking, hiking, biking trails in area
Biking path throughout whole area.
Bird maps, events, activities
Recycling bins, washrooms
Nothing (2)

## **Appendix D**

The following tables are comprised of the questionnaires completed by visitors (non-local residents) at the Evangeline Restaurant. Visitors are defined as those living more than a 30 minute drive away. Valid percents refer to row totals (excluding NR = no response and ? = unsure, where applicable).

Group	Primary Reason Yes	Primary Reason No	Primary Reason NR/?	Importance Rating (of 10) Attraction/Visit
Non-local NS counts	2	11	0	3.3
	—		0	5.5
Non-local NS valid %	15	85		
Non - NS counts	9	29	0	2.8
Non – NS Valid %	24	76		
Total counts	11	40		
Valid %	22	78		

Г

# Table D1 Was Visiting the Evangeline Restaurant the Primary<br/>Reason for Visiting Area?

	F	irst Visi	t
Group	Yes	No	NR/?
Non-local NS counts	3	9	
Non-local NS valid %	33	67	
Non - NS counts	29	11	
Non-NS Valid %	73	27	
Total counts	22	20	
Valid %	52	48	

#### **Table D2 First Visit Evangeline Restaurant?**

### Table D3 What Other Attractions Visited/Planned to Visit While in the Area?

		Attr	actions Plar	nning to Visi <sup>.</sup>	isit				
					Hiking/ Biking	,			
		National							
Group	Winery	Park	Beach	Camping	Trails	Other			
Non-local NS counts	2	6				2			
Non-local NS valid %	20	60				20			
Non - NS counts	13	15	2	2	1	7			
Non–NS Valid %	33	38	5	5	3	18			
Total counts	15	21	2	2	1	9			
Valid %	30	42	4	4	2	18			

Note: The "Other" for Non-local NS visitors - "Antiques" and "Tangled garden." For Non-NS visitors: "Tangled Garden" (3), "Just US Coffee" (2), "Halls Harbour," and "Golf."

#### Table D4 What amenities would enhance Visit? Non-local NS Visitors

Real Acadian traditions, food entertainment
Antiques
Cafe
Bike Trails
Nothing (6)

#### TableD5 What amenities would enhance Visit? Non- NS Visitors

More breakfast restaurants
More Picnic Places - Food and Beverage (more available)
Restaurant - Outside - Open Air. A pub, place for a nice glass of wine
More dining/entertainment options
Bigger wine store
More wine tasting
More winery events and more golf
Better winery promotion – see Quebec Tourism's Job
Just More Wineries
Picnic areas, children areas, more garbage cans
Beach, walking/biking trails
Frenchy's
Better Directions
Better signs, info
Clearer Signs
Bigger signs
Ways to know what else is near by
More internet Access like tourism bureaus have
Swimming spot
Experience doing stuff the way the Acadians did, hands on for kids
Nothing (8)